

Being a Youth Bridge Coach

Medellin - Colombia 25-27 May 2016

By: Gilad Ofir





Main Contents

- 1. An Introduction to the Israeli Kids Project.
- 2. Setting up the infrastructure.
- 3. Classroom Elements.
- 4. Teacher Point of View.
- 5. Israeli Youth Model.



An Introduction to the Israeli Kids Project





The "Next Generation"

The project covers today:

- √ 30 schools nationwide.
- √ 1,000 pupils, within the age group of 10-11.
- ✓ Most of the bridge lessons are included within the regular schools syllabus.





Why do we need that project?

- ✓ Organized one big Program.
- ✓ Working as one Body and not as Individuals
- ✓ Increasing work places for Coaches.





Setting up the infrastructure





Marketing






Youth coordinator's goals

- ✓ Marketing the program among the educational frameworks and within the municipalities.
- ✓ Strengthening and maintaining the teachers infrastructure.
- ✓ Maintaining continuity -
 - ✓ Creating a competitive events.
 - ✓ Directing teachers to link pupils to the local Bridge clubs.
- ✓ Finding solutions to high dropout rate.
- ✓ Directing talents to the suitable training frameworks and programs.



Marketing strategy

- ✓ Locate potential schools
 - The Coaches MUST be involved.
 - Make sure they are <u>close</u> to the Bridge clubs in the targeted area.
 - Use every <u>influential</u> source : a contact person working in the potential school or involve an influential parent.
- ✓ Setup meetings with the School's principles.





Marketing meeting preparations

- ✓ Equip yourself with:
 - Documentation recognizing
 Bridge as a sport.
 - Your NBO's activity brochure.
 - DVD with image clips or short footage of kids competitions.
 - Be prepared to difficult questions (Cards, age limit)
- ✓ Have a graduate of the youth program accompany you— it will serve you well!








The Ministry of Education, Culture and Sport




The Israel Association for Sport in Schools



The Council for Organizing Betting on Sport





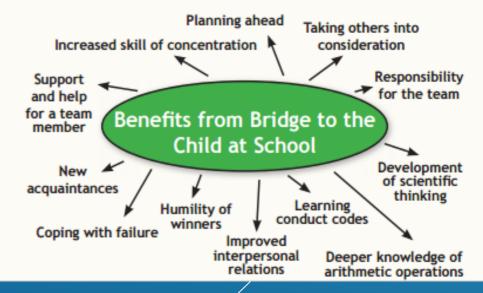
Telephone: +971-3-9794862 | Fax: +972-3-9794319 | www.bridge.co.il

Benefits from Bridge to Schoolchildren

Besides being a beneficial and enjoyable recreational activity, bridge also satisfies the child's competitive drive, enables him to be proactive, helps him build his self-confidence and make contacts, enables him to cope with both failure and succees and teaches him to take decisions and assume responsibility.

The child transfers the skills acquired at bridge into other fields as well:

- Development of scientific thinking: discovery analysis conclusions - application - generalization
- Using logic and improving memory
- Acquaintance with statistical concepts
- Deeper knowledge of arithmetic operations
- Improved ability to concentrate
- Improved ability of self-control
- Development of planning ability
- Increased productivity





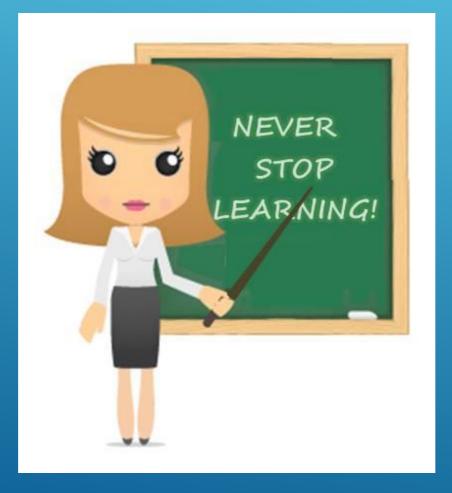
Core topics for the meetings

- ✓ Advantages of teaching Bridge to children.
- ✓ Increasing school prestige.
- ✓ School commitment:
 - Budgeting and financing.
 - Encouraging & motivating pupils to participate.
- ✓ Explaining the importance of including bridge in the school's timetable (and not afterhours).





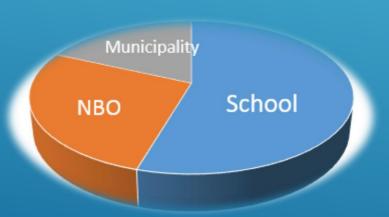
The Coach





Picking the Coaches

- ✓ Age.
- ✓ Certification & Training.
- ✓ **Salary:** The teacher's salary is based on the school's commitments and supplemented by support from:
 - ✓ The NBO.
 - ✓ The Municipality (city council).





Developing tutorial instruction

- Creating a panel of teachers, focused on teaching children, by means of:
 - A Coach's training course with special emphasis on teaching Bridge to children.
 - Periodical seminars specifically designed for specialization in teaching Bridge to children (Tips / Teaching techniques etc..).



The Teacher's Goals

- ✓ Motivate the Kids!
- ✓ Locate and recommend talent development.
- ✓ Creating **after school** private courses :
 - At least 12 participants.
 - At reasonable rate (about 120 shekels 30€ per month).
 - Suggested locations are at the local community centers, Bridge clubs.
- ✓ A group of at least 12 kids is essential! Huge Dropout!



The Teacher's Goals

- ✓ Contact Local Bridge Clubs. Once they have mastered the basics, encourage them to take part in local Bridge club competitions children are quick learners.
- ✓ "Hand holding" & mentoring is recommended during the first months in the clubs. (It will take about 6 months for them to achieve average results).
- ✓ Another small thing....

Earn Money! Rich Coach is Happy Coach ©



Classroom elements





The main element – Official Booklets!

Teaching instruction booklet - Why do we need it is? What is it for?

- ✓ Basic principles:
 - ✓ 41 lessons in 2 booklets.
 - ✓ Each lesson focuses on a different topic.
 - ✓ The booklets are for the use of the Coaches!
 - ✓ The booklets contains teaching instructions:
 - What to do, how to behave?
 - How to introduce a topic?
 - Leading questions to be used.
 - Examples helping to clarify topics and terminology.
 - Practice assignment handouts.
 - Lesson summary handouts.





Booklet # 1 – Mini Bridge

- ✓ Allowing easy access to the world of Bridge.
 - Explains basic terms.
 - Emphasis on hand play.
 - Easy access to the basics of defense play.
 - Enabling the pupils to bid logical contracts ("full game", "slams" etc..) using a decision flow table.







Booklet #2 – From Mini Bridge to Bridge

- ✓ Allowing easy access to the contract bridge
 - Explains basic terms.
 - Teaching the language of Bridge (bidding) using bidding boxes.
 - Dealing with first and second bids of the responder.
 - Teaching overcalls (no Doubles yet).





Logistics preparations for classroom teaching

Come prepared with:

- ✓ Prepared deals —don't bypass this it is important.
- ✓ Review your lesson material beforehand.
- ✓ Make enough copies of handouts.
- ✓ Bring small rewards to encourage the pupils.





The lesson's framework

- ✓ Each lesson is **90 minutes**.
- ✓ It is important to follow the booklet accurately.
- ✓ Don't lecture more than 15 min,
- ✓ Use most of the lesson time to play.







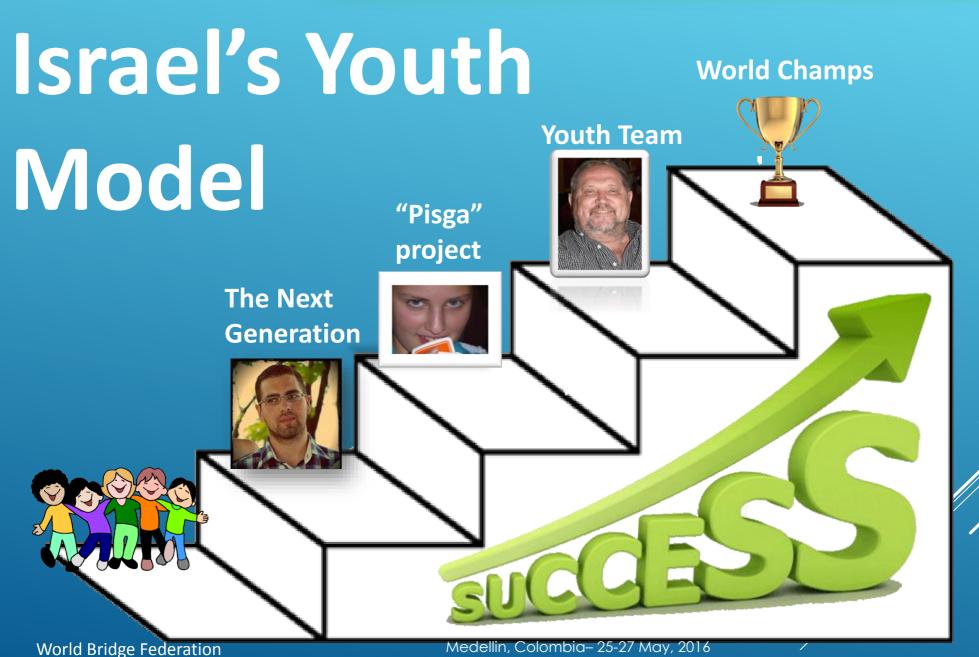
- ✓ Competitiveness.
- ✓ Discipline.
- ✓ Follow the lessons.
- ✓ Take it slowly.
- ✓ Additional activities.















Competitive Events For Children













Kids Festival





During the Year







Medellin, Colombia-25-27 May, 2016



Summer Camp





We did it!











Budget

- ✓ The next generation: 55K
- ✓ International Teams: 30K
- ✓ Training: 15K
- ✓ The "White House": 10K
- ✓ General Support: 10K

Total: 120K \$



Questions?





Gracias por su atencion

